ST. CHARLES PARISH DEPARTMENT OF PARKS AND RECREATION



FUNDING SOURCES

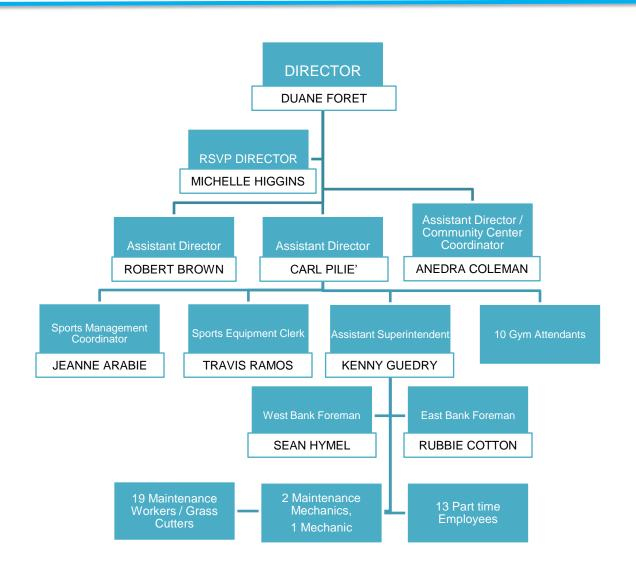
The Parks Department is supported by a 2.96 mill property tax levy and supplemental funds from the general fund budget.

RECREATION CONSTRUCTION FUND

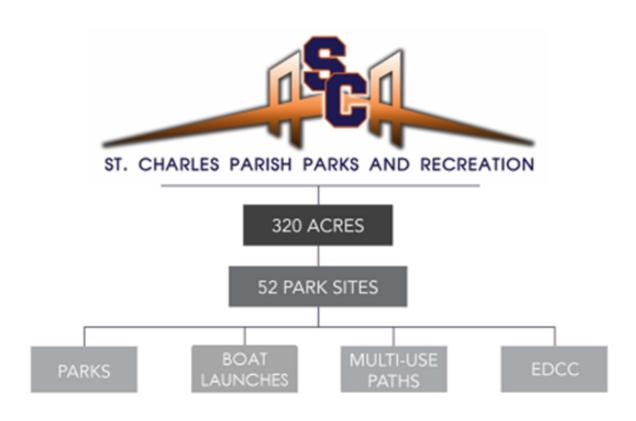
Residential developments currently donate 5% of site area for parks, or pay an in-lieu fee.



ORGANIZATIONAL CHART



PARK / FACILITY STRUCTURE



PARK SITES // NEIGHBORHOOD PARKS, COMMUNITY PARKS, REGIONAL PARKS AND SPECIAL FACILITIES

2017 PARTNERSHIPS

THE NEW ORLEANS
PELICANS JUNIOR NBA
PROGRAM



USA HEADS UP FOOTBALL PROGRAM



THE NEW ORLEANS SAINTS
ORGANIZATION



NFL PLAY 60 FLAG FOOTBALL PROGRAM



PROGRAMMING

YOUTH SPORTS

- Football
- Flag Football
- Basketball
- Baseball
- All Stars
- Fall Baseball
- Soccer
- Cheerleading
- Softball
- T-Ball (Boys & Girls)
- Summer Camp
- Swamp School
- Tennis
- Volleyball
- Healthy Kids Running Series
- Track, Picnics, etc.

ADULT SPORTS

- Industrial Basketball
- Independent Basketball
- Independent Softball
- Industrial Softball
- Women Softball
- Radio control Racetrack
- Picnics
- Multi-use Track at East &West Bank
- Walking Track

In 2017, the Department of Parks and Recreation coordinated and completed 2,430 scheduled games for Youth and Adult Sports.

PROGRAMMING

SENIOR ACTIVITIES

- Bowling
- Softball
- Senior Olympics
- Arts & Crafts
- Game Sporting Activities
- Mardi Gras Dance
- Fishing Rodeo
- Horse hoe
- Sketch & Oil Painting Classes
- Casino Trips
- Field Trips

SPECIAL ATHLETES

- Softball
- T-Ball
- Volleyball
- Track & Field
- Baskethall
- Bowling
- Swimming
- Picnies
- Challenge Fogram
- Shooting Stars

INTRODUCTION OF FLAG FOOTBALL













11U REGIONAL BOYS BIDDY BASKETBALL TOURNAMENT



8 TEAMS

ST. CHARLES PARISH 8U & 10U GIRLS SOFTBALL WORLD SERIES TEAMS







ORMOND SPRAY PARK







69 private rentals and 6,772 visitors in the summer of 2017

SOUTH FASHION PLAYGROUND PAVILION PROJECT

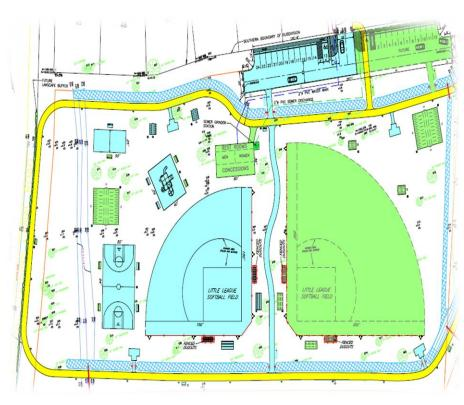


ORMOND PARK / LAGATTUTA BATTING CAGES





RATHBORNE PARK-PHASE II



Additional Ball Field, Additional Parking, Lighting, Pavilion, Basketball Court, & Fitness Stations



MONSANTO TENNIS COURT RESURFACING



2017 HIGHLIGHTED PROJECT

WEST BANK BRIDGE PARK CONCESSION STAND



BATTLE FOR THE PADDLE



EAD COMMUNITY CENTER PARKING LOT- HOSTING SITE

10U BOYS NATIONAL BIDDY BASKETBALL TOURNAMENT



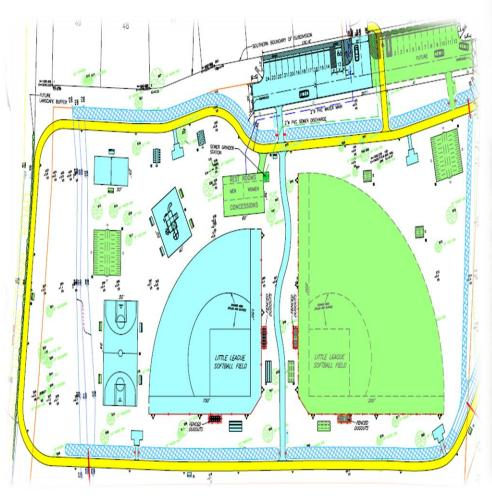
8U – 18U GIRLS SOFTBALL BABE RUTH STATE TOURNAMENT HOST SITE



Parks and Recreation Website Redesign



RATHBORNE PARK-PHASE III





5th & GOODHOPE PARK BATHROOM RENOVATION



MONTZ PARK DRAINAGE AND BORDER FENCE



HOOPLA GRANT BETHUNE BASKETBALL COURT RESTORATION



WEST BANK LEVEE PATH OVER LOOK IMPROVEMENTS

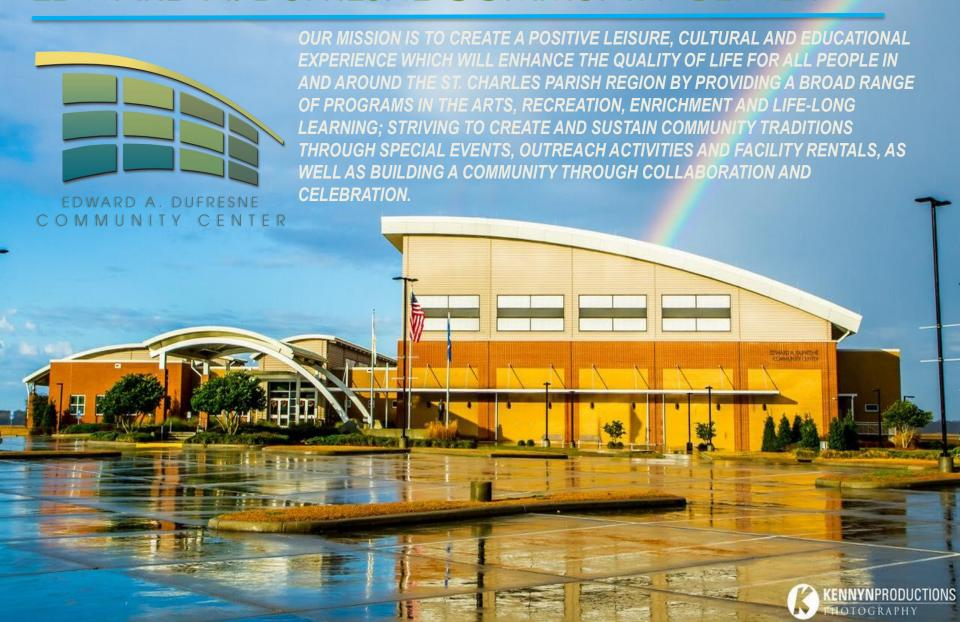


BENCH SEATING

RESTROOMS

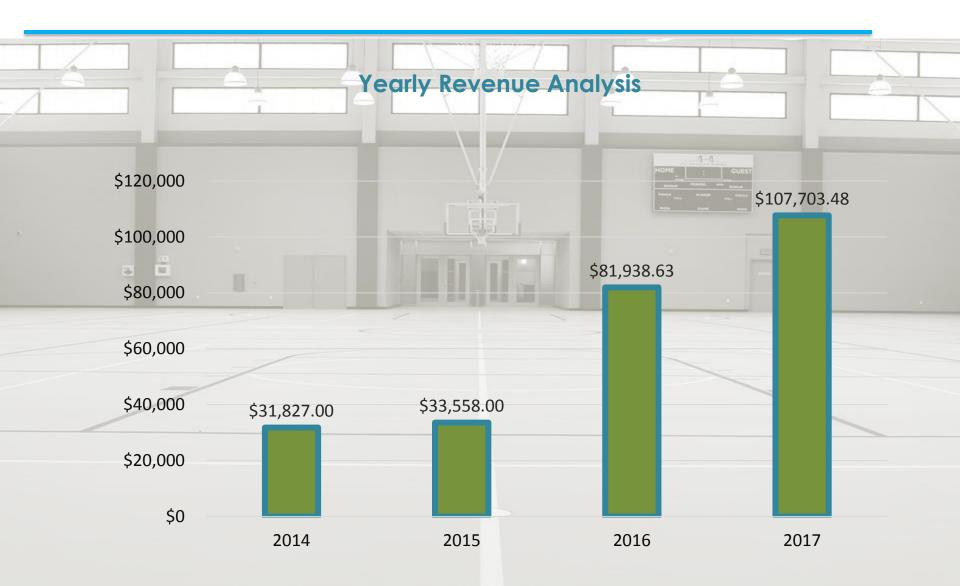
FUTURE PHASE
 PAVILLION WITH SEATING

EDWARD A. DUFRESNE COMMUNITY CENTER



YEARLY REVENUE ANALYSIS





RENTAL REVENUE BREAKDOWN



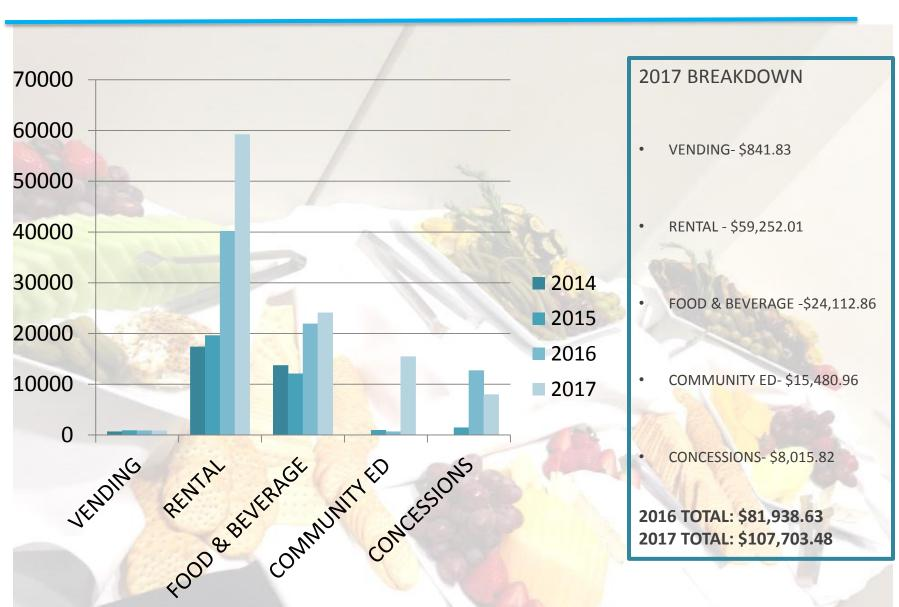
OVERALL BREAKDOWN

- 2014 \$31,827 3 SOURCES // FOOD & BEVERAGE / RENTALS / VENDING
- 2015 \$33,558
 5 SOURCES // FOOD & BEVERAGE / RENTALS / VENDING
 COMMUNITY ED / CONCESSIONS
- 2016 \$81,938.63 5 SOURCES // FOOD & BEVERAGE / RENTALS / VENDING COMMUNITY ED / CONCESSIONS
- \$107,703.48

 5 SOURCES // FOOD & BEVERAGE / RENTALS / VENDING
 COMMUNITY ED / CONCESSIONS

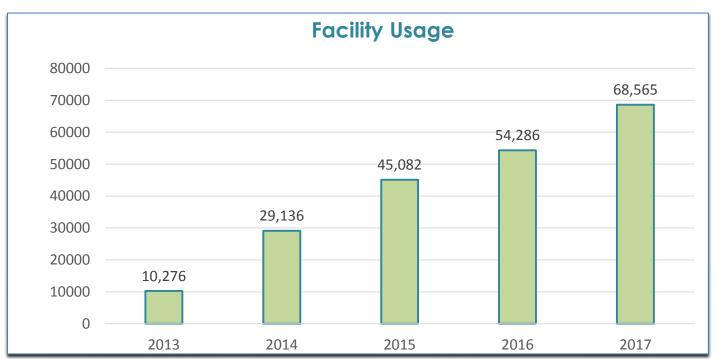
REVENUE BREAKDOWN





FACILITY USAGE







FACILITY USAGE BREAKDOWN



OVERALL BREAKDOWN

- 2015 45,346 278 EVENTS // GOV., 12 PRIVATE, COMMUNITY ED & FREE PLAY
- 2016 54,286 280 EVENTS // 229 GOV., 33 PRIVATE, 14 COMMUNITY ED & 4 SCHOOL BOARD FUNCTIONS & FREE PLAY
- 2017 68,565
 334 EVENTS // 237 GOV., 97 PRIVATE, COMMUNITY ED & 5 SCHOOL BOARD FUNCTIONS & FREE PLAY

Notes: As of February 2018, 10 private events and 48 government events have already been hosted at the EAD Community Center.








CERTIFICATIONS & MEMBERSHIPS













FOOD SAFETY CERTIFICATION

MEMBERSHIP OF INTERNATIONAL ASSOCIATION OF VENUE MANAGEMENT